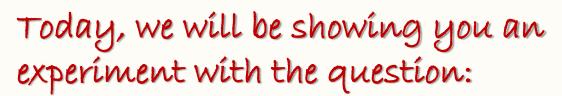


HELLO UNIVINI



What's in a nappy?









APPARATUS

<u>In order to do this</u> <u>experiment we will need:</u>

- √ Nappies
- ✓ Water
- ✓ A small and large bowl
- ✓ A zíplock bag






- 1) First, we need to completely open up the nappies by carefully taking off the thin layer of fabric in the inside of the nappy, using scissors.
- 2) After, shake the nappy in the large bowl. You'll see crystals coming out.
- 3) Then, take the cotton wool out too.
- 4) Place all of this into the ziplock bag and shake it vigorously so that as many of the crystals as possible come out.
- 5) Then, separate the cotton wool and crystals, putting the crystals in the small bowl.
- 6) Add water and...

PREDICTIONS

What is a prediction?







SNOW!



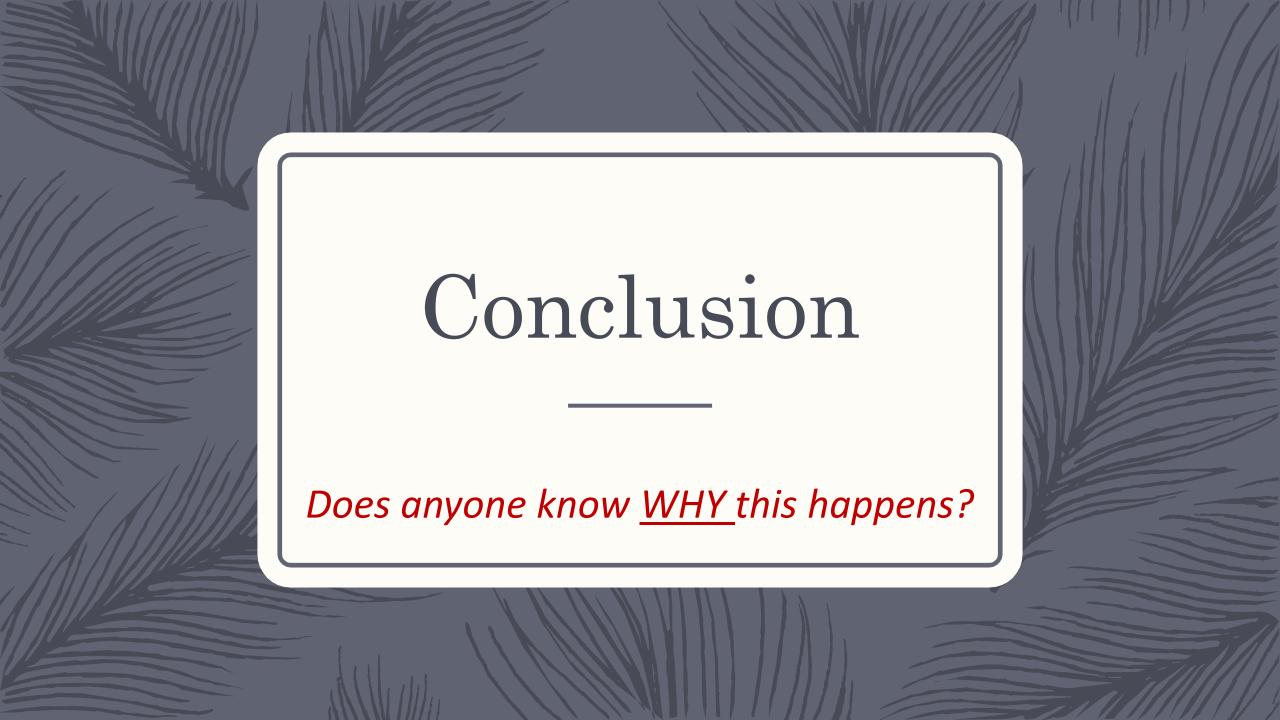
https://www.bing.com/videos/search?q=snow+science+experiment+you+tube&view=detail&mid=0E3ED6062F58B7444B240E3ED6062F58B7444B24&FORM=VIRE



RESULTS



We have seen that the crystals have transformed into particles of instant snow.





The science behind it...



The crystals inside the nappy are purposely designed to be able to absorb liquid.

In fact, these crystals can absorb up to 300 times

their own weight!









Now, let's have a look at the school website and learn how to watch the duck cam from home as well as checking out many new puzzles and games!

https://www.gardensuburbjunior.co.uk/page/?title=Science&pid=330